







Torres del Paine – the explorer's dream. The ultimate land of adventure. The inspiration behind the new KGM Torres, informed by this dramatic natural scenery. A rare and unforgettable experience This is the exhilaration of adventure, and why you have been waiting for Torres.

INTRODUCTION



INTRODUCTION



K30

Super charged with specification. Luxurious exterior and interior packed with the latest technology and safety features.



Drive train

Exterior

Grand White



MODELS

• Power: 163-PS

- Torque: 260-Nm
- Front wheel drive

- 18" diamond cut alloy wheels
- Privacy glass on rear doors, quarter and tailgate
- Full LED headlamps

Interior & Connectivity

- Luxury TPU leather seats
- Heated front seats
- Heated leather steering wheel
- Automatic dual-zone air conditioning
- 12.3" full digital instrument cluster
- 12.3" smart audio screen with rear-view camera & Bluetooth connectivity
- Apple CarPlay and Google Android Auto

Safety

- 7-airbags
- Smart safety features including: Autonomous Emergency Braking, Safety Distance Alert, Lane Departure Warning, Front Vehicle Start Alert, Forward Collision Warning, Lane Keeping Assist, Speed Limit Warning

K40

Super charged with specification. Luxurious exterior and interior packed with the latest technology and safety features.



Drivetrain

Exterior

Platinum Grey



MODELS

- Power: 163-PS
- Torque: 260-Nm
- Front wheel drive

- 20" diamond cut alloy wheels
- Smart powered tailgate
- Privacy glass on rear doors, quarter and tailgate
- Full LED headlamps

Interior & Connectivity

- Premium leather seats
- Power adjustable heated and ventilated front & rear seats
- Heated leather steering wheel
- Automatic dual-zone air conditioning
- 12.3" full digital instrument cluster
- 12.3" smart audio screen with rear-view camera, Bluetooth connectivity & navigation
- Apple CarPlay and Google Android Auto
- Intelligent adaptive cruise control

Safety

- 8-airbags
- Smart safety features including: Autonomous Emergency Braking, Safety Distance Alert, Lane Departure Warning, Front Vehicle Start Alert, Forward Collision Warning, Lane Keeping Assist, Speed Limit Warning, Rear Cross Traffic Assist, Blind Spot Assist, Safety Exit Warning

K40 AWD

Super charged with specification. Luxurious exterior and interior packed with the latest technology and safety features.



Drivetrain

Exterior

Forest Green



MODELS

- Power: 163-PS
- Torque: 260-Nm
- Automatic All Wheel Drive

- 20" diamond cut alloy wheels
- Smart powered tailgate
- Privacy glass on rear doors, quarter and tailgate
- Full LED headlamps

Interior & Connectivity

- Premium leather seats
- Power adjustable heated and ventilated front & rear seats
- Heated leather steering wheel
- Automatic dual-zone air conditioning
- 12.3" full digital instrument cluster
- 12.3" smart audio screen with rear-view camera, Bluetooth connectivity & navigation
- Apple CarPlay and Google Android Auto
- Intelligent adaptive cruise control

Safety

- 8-airbags
- Smart safety features including: Autonomous Emergency Braking, Safety Distance Alert, Lane Departure Warning, Front Vehicle Start Alert, Forward Collision Warning, Lane Keeping Assist, Speed Limit Warning, Rear Cross Traffic Assist, Blind Spot Assist, Safety Exit Warning

COLOUR AND TRIM

Driving the Torres says something about you. Your choice of colour says something more. There's a range of sophisticated colours to match your personality.



Space Black

Platinum Grey

Dandy Blue

MODELS

Iron Silver

Forest Green

Grand White

DIMENSIONS

Every angle and detail designed with the best driving experience in mind. Whether parked kerbside, on the driveway or in the garage, our size guide will help you plan for work, rest, and play.



MODELS





POWERFUL, DYNAMIC AND FUN

Wherever your next journey takes you, you'll enjoy the drive with Torres. Its direct injection turbo petrol engine and smooth, efficient transmission responds quickly from the start, demonstrating excellent performance under real driving conditions. Feel the fun driving and the control you get from the optimised normal, sport and winter driving mode with the automatic transmission.

1.5 GDI turbo petrol engine

With the global trend for high-performance downsized engines, this unit delivers maximum torque from a low of 1,500rpm, for dynamic driving in everyday life.

Max Power	Max Torque
163PS	260Nm
5,000-5,000rpm	1,500-4,000rpm



'Shift by wire' toggle switch

A 'shift-by-wire" toggle switch replaces the gear shift, making it easier to operate, reduce space, and minimise cabin noise without sacrificing control and convenience.



DRIVETRAIN



Idle stop & go system (isg)

When the vehicle is stationary (and the brake pedal is pressed), the engine automatically stops running. This prevents it idling and improves fuel economy.

Driving mode system

Select drive using electronic control which gives direct response in an intuitive and safe manner.



Comfort Mode



Winter Mode

Sport Mode



POWERED BY TOUGHNESS

Taking its design cues from the original and authentic SUV, this new car reinterprets the spirit and heritage of KGM. By blending the elements of the original design into a bold, confident look fused with innovative technology and functionality – this is Torres.



Clear lens, full LED headlights / 6 vertical grille castellations

For those who want to see and be seen. Sparkling high beam and low beam LED headlights will turn heads and light your way on the darkest nights.



Flag style exterior door mirrors

The energetic, purposeful side silhouette is enhanced by the sleek door mirrors. The multi-function door mirrors can fold in when you step out and have downward facing puddle lights which let you see what you're stepping into.

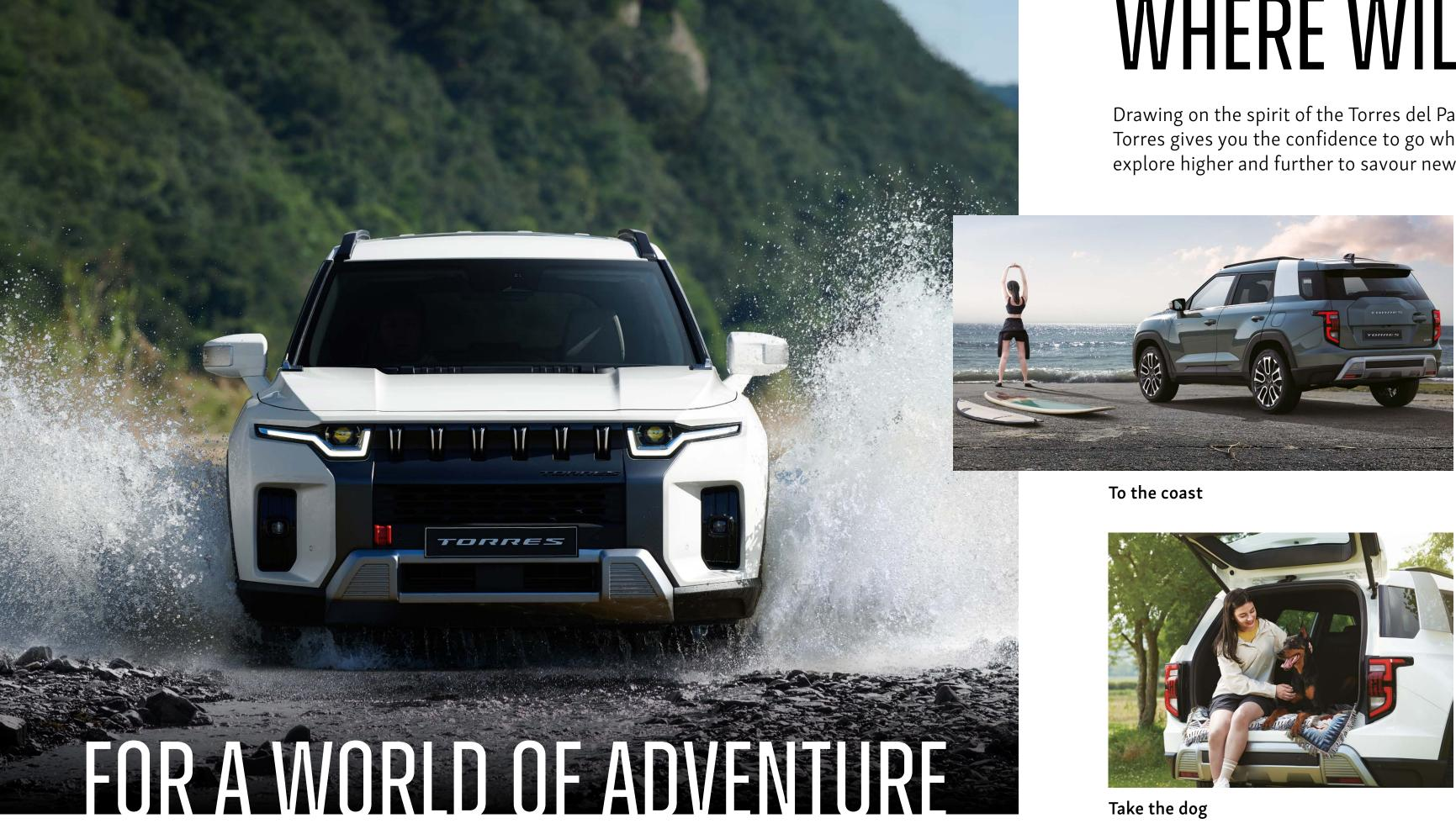


Combination LED rear lights

EXTERIOR DESIGN

Alloy wheels

The K30 Torres comes with 18" diamond-cut finished alloy wheels the K40 and K40 AWD come with 20" diamond-cut finished alloy wheels.



EXTERIOR DESIGN

WHERE WILL YOU GO?

Drawing on the spirit of the Torres del Paine paradise deep within South America, Torres gives you the confidence to go wherever you choose, inspiring you to explore higher and further to savour new horizons.



Off the beaten track



To the mountains



SMART, DIGITAL AND INTUITIVE

Integrated seamlessly into the harmonious and ergonomic interior design, Torres minimises the use of physical controls while ensuring clear communication, ease of operation and convenience by presenting information on two separate 12.3-inch displays that are intuitive and easy to use.



Apple CarPlay and Google Android Auto



Navigation



Automatic dual-zone air conditioning



12.3" digital instrument cluster

INTERIOR & CONNECTIVITY

ERGONOMIC

TINA



Overhead console with touchcontrolled LED cabin lamps



Door map pockets



Heated steering wheel



12V power socket in the front, USB charger and USB slot in the rear



Wireless charger



Load area cover

Ambient lighting

INTERIOR & CONNECTIVITY

SMARTER, EASIER AND MORE COMFORTABLE.

Torres has advanced driver interfaces which use faster, easier, smarter technology to evolve the way you drive. These new systems will allow you to begin your adventure in maximum comfort.



FEEL SAFE, SECURE, AND COMFORTED

INTERIOR & CONNECTIVITY

STYLE YOUR WAY

You can finish your Torres to match your individual style with a selection of interior colours - grey, black or brown, and adjust your seat position and other features to achieve exactly the right level of convenience, comfort and relaxation.





Heated seats, front and rear*

When there's a chill in the air, a warm, welcoming heated seat creates the perfect environment for you to enjoy the ride.

Ventilated front seats*

When the temperature's rising, a gentle stream of refreshing chilled air will help you keep your cool.



INTERIOR & CONNECTIVITY

STRETCH YOUR LEGS

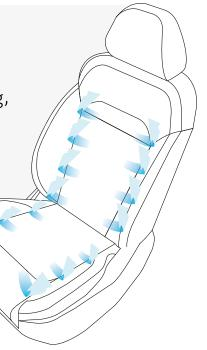
While the exterior of Torres imbues a rough, tough vibe, the interior is intended to portray a more delicate, comfortable and contemporary space.

Power seats with lumbar support

Find your perfect position. Electrically adjust height, and lumbar positioning until you're sitting comfortably.

Reclining rear seats

Sit back, settle down and enjoy the ride. The rear seats recline, so adjust your seat position to achieve the right level of comfort and relaxation.



STACKS OF SPACE

Golf clubs? No problem. Suitcases? Bring them on. You can adjust the rear load space by folding all or part of the rear seats - surf board, no problem!

The load area has the best-in-class capacity from 703litres – 1,662litres. A large luggage space befitting a mid-size SUV. There is also a discrete and hidden space under the load floor for even greater space efficiency and security. This huge and usable space will become part of your new way of living.



INTERIOR & CONNECTIVITY





2nd row unfolded



2nd row 40% folded



SAFETY IN NUMBERS

Torres delivers best-in-class safety – no compromise. With a best-in-class 8 airbags and the highest utilisation of high-tensile steel plate, the safety of driver and passengers is assured.

And there is a seatbelt reminder alert for all five seating positions to ensure every journey is safe from the moment the car starts.

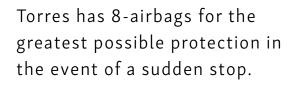


23

SAFETY







- Driver's airbag 1
- Driver's knee airbag 2
- Passenger's airbag 3
- **4/5** Driver's & passenger's side airbags
- **6/7** Curtain airbags
- 8 Seat centre airbag

SMART SAFETY

AEB (Autonomous Emergency Braking)

Helps avoid or minimise the risk of collision by detecting slower moving or stalled vehicles and warning the driver in advance.

LDW (Lane Departure Warning)

Notifies the driver when the forward camera module detects an unintended lane departure.

Smart High Beam


Automatically lowers the high beams when an approaching vehicle is detected, making night-driving easier.





Blind Spot-Detection

Detects vehicles rapidly approaching from behind and flashes a warning light on the outside mirror, to alert the driver.





LKA (Lane Keeping Assist)

LKA uses a front camera to monitor the painted lane markers. On detecting an attempt to change lane without prior signalling, it automatically corrects the electric power steering to keep the vehicle within the intended lane.

Rear Cross Traffic Assist

When reversing and an approaching vehicle is detected in its path, RCTA sounds an alarm and automatically applies the brakes to stop the vehicle and minimise the risk of collision.

SAFETY

Safety Distance Alert

Detects the distance to the vehicle ahead and warns the driver when a safe distance is not properly maintained.

FVSA (Front Vehicle Start Alert)

Attracts driver's attention with a visual pop-up alert and audible sound when the vehicle directly in front is pulling away.

SEW (Safety Exit Warning)*

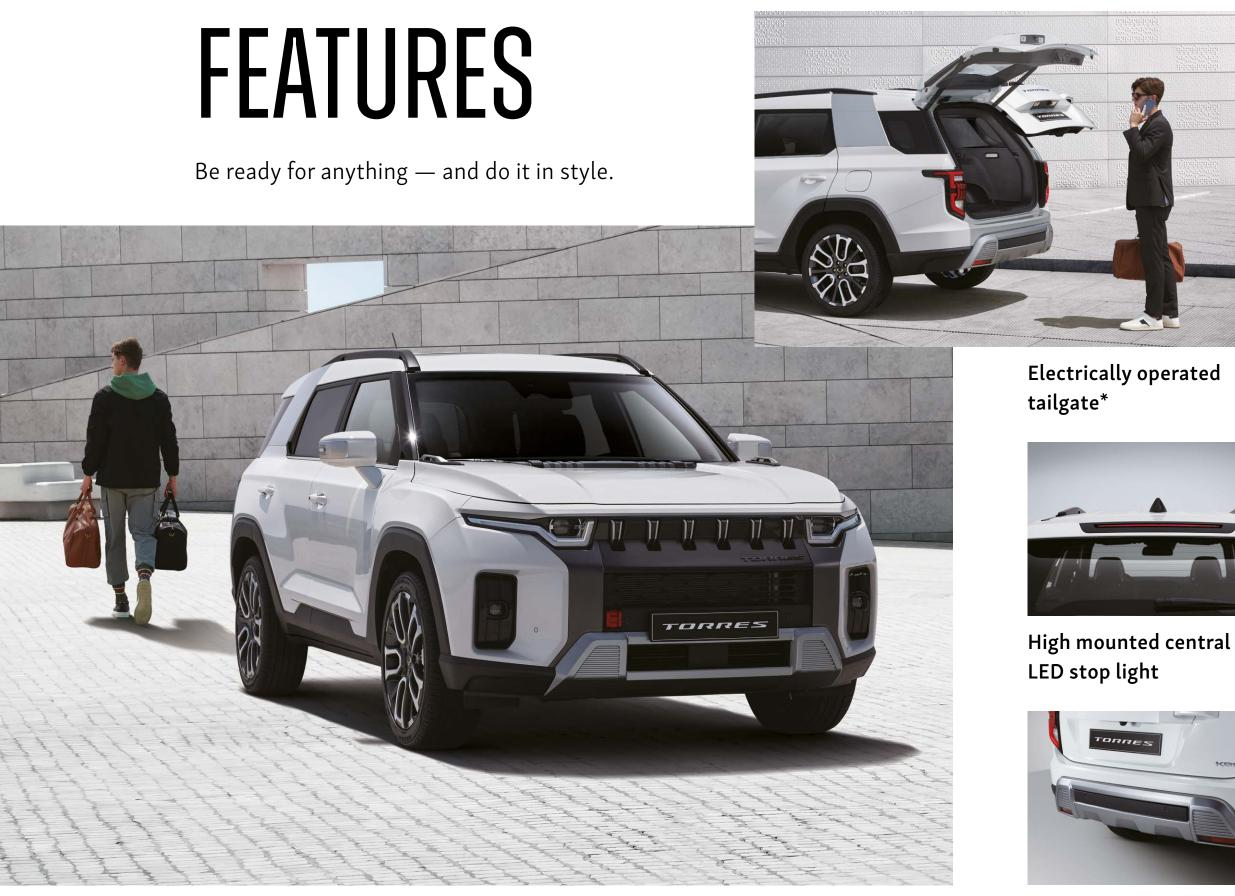
Warns of the risk of collision with vehicles in the blind spot when an occupant opens a door to get out of the vehicle once stationary.

*K40 only

DAA (Driver Attention Alert)

If the DAA system senses the driver's attention level has been significantly reduced, it will give an audible warning and display a graphic on instrument cluster.





Metallic-look rear skid plate

Auto-closing function

FEATURES





Bonnet detailing



Metallic-look C-Pillar detail





HD rearview camera



LED front fog lights





Trailer tow hitch mounting cover



'Get you home' spare tyre



STANDARD EQUIPMENT

Exterior	К30	К40	K40 AWD
LED headlights including LED daytime running lights and LED indicators	~	\checkmark	\checkmark
LED front fog lights	\checkmark	\checkmark	\checkmark
LED rear lights including LED stop lights	\checkmark	\checkmark	\checkmark
Rear spoiler with high-mounted LED stop light	\checkmark	\checkmark	\checkmark
LED combination rear fog lights and reversing lights	\checkmark	\checkmark	\checkmark
Automatic headlamps	\checkmark	\checkmark	\checkmark
Auto dipping headlights	\checkmark	\checkmark	\checkmark
Exterior front door puddle lamps	\checkmark	\checkmark	\checkmark
Front and rear parking sensors	\checkmark	\checkmark	\checkmark
Black fashion rails	\checkmark	\checkmark	\checkmark
Body coloured exterior door handles	\checkmark	\checkmark	\checkmark
Piano black radiator grille	\checkmark	\checkmark	\checkmark
PVC Door kick plates front & rear	\checkmark	\checkmark	\checkmark

Convenience	K30	K40	K40 AWD
12.3″ full digital instrument cluster	~	\checkmark	~
Folding keys with remote keyless entry system	\checkmark	\checkmark	\checkmark
Keyless push button start	\checkmark	\checkmark	\checkmark
Idle Stop & Go system	\checkmark	\checkmark	\checkmark
Glovebox with illumination & key lock	\checkmark	\checkmark	\checkmark
Electric windows (front & rear)	\checkmark	\checkmark	\checkmark
Overhead console with touch-controlled LED cabin lamps	\checkmark	\checkmark	\checkmark
Electronic power steering	\checkmark	\checkmark	\checkmark
Rain sensing wipers	\checkmark	\checkmark	\checkmark
Electrically operated & heated door mirrors	\checkmark	\checkmark	\checkmark
Automatic power folding door mirrors	\checkmark	\checkmark	\checkmark
Electro-chromatic rear-view mirror	\checkmark	\checkmark	\checkmark
Intelligent adaptive cruise control		\checkmark	\checkmark
Electronic cruise control	\checkmark		
60:40 split 2nd-row seats with folding centre armrest	\checkmark	\checkmark	\checkmark
Remote central locking	\checkmark	\checkmark	\checkmark
Automatic door locking system	\checkmark	\checkmark	\checkmark
Contour floor mats	\checkmark	\checkmark	\checkmark
Electronic parking brake with auto hold	\checkmark	\checkmark	\checkmark
Front door courtesy lamp	\checkmark	\checkmark	\checkmark
Illuminated sun visor	\checkmark	\checkmark	\checkmark
Smart powered tailgate		\checkmark	\checkmark
Luggage cover	\checkmark	\checkmark	\checkmark
Luggage board	\checkmark	\checkmark	\checkmark
Rear parking camera	\checkmark	\checkmark	\checkmark

STANDARD EQUIPMENT

Climate and heating	K30	K40	K40 AWD
Automatic dual-zone air conditioning	\checkmark	\checkmark	\checkmark
Automatic de-misting system	\checkmark	\checkmark	\checkmark
Air vents for rear seat passengers	\checkmark	\checkmark	\checkmark
In car entertainment			
12.3" smart audio system	\checkmark		
12.3" navigation & smart audio system		\checkmark	\checkmark
TomTom [®] navigation		\checkmark	\checkmark
Steering wheel mounted audio controls	\checkmark	\checkmark	\checkmark
Apple CarPlay and Google Android Auto	\checkmark	\checkmark	\checkmark
Bluetooth telephone connectivity	\checkmark	\checkmark	\checkmark
DAB radio	\checkmark	\checkmark	\checkmark
Six speakers	\checkmark	\checkmark	\checkmark
Front USB & AUX ports	\checkmark	\checkmark	\checkmark
Wireless phone charger		\checkmark	\checkmark

Comfort	К30	K40	K40 AWD
Luxury TPU leather seat	\checkmark		
Premium leather seats		\checkmark	\checkmark
8-way power-adjustable driver's seat		\checkmark	\checkmark
6-way power-adjustable front passenger seat		\checkmark	\checkmark
Drivers seat 4-way power lumbar		\checkmark	\checkmark
Height adjustable driver's seat (Manual)	\checkmark		
Heated & ventilated front seats		\checkmark	\checkmark
Heated front seats	\checkmark		
Heated rear seats	\checkmark	\checkmark	\checkmark
Height & reach adjustable steering wheel	\checkmark	\checkmark	\checkmark
Leather covered D-cut steering wheel	\checkmark	\checkmark	\checkmark
Heated steering wheel	\checkmark	\checkmark	\checkmark
Front seatbelt height adjustment	\checkmark	\checkmark	\checkmark
Privacy glass: rear doors, quarter windows & tailgate	\checkmark	\checkmark	\checkmark
Interior mood lighting		\checkmark	\checkmark
Height adjustable front headrests	\checkmark	\checkmark	\checkmark
Front centre console with armrest	\checkmark	\checkmark	\checkmark
Tinted glass	\checkmark	\checkmark	\checkmark

STANDARD EQUIPMENT

Safety and security	К30	К40	K40 AWD
High-strength-steel construction	\checkmark	\checkmark	\checkmark
Electronic Stability Programme (ESP)	\checkmark	\checkmark	\checkmark
Active Rollover Protection (ARP)	\checkmark	\checkmark	\checkmark
ABS with Electronic Brakeforce Distribution (EBD)	\checkmark	\checkmark	\checkmark
Brake Assist System (BAS)	\checkmark	\checkmark	\checkmark
Autonomous Emergency Braking (AEB)	\checkmark	\checkmark	\checkmark
Lane Departure Warning (LDW)	\checkmark	\checkmark	\checkmark
Driver Attention Alert (DAA)	\checkmark	\checkmark	\checkmark
Front Vehicle Start Alert (FSVA)	\checkmark	\checkmark	\checkmark
Emergency Stop Signal (ESS)	\checkmark	\checkmark	\checkmark
Hill Start Assist (HSA)	\checkmark	\checkmark	\checkmark
Hill Descent Control (HDC)	\checkmark	\checkmark	\checkmark
Safety Distance Alert (SDA)	\checkmark	\checkmark	\checkmark
Rear Cross Traffic Warning (RCTW)	\checkmark	\checkmark	\checkmark
Rear Cross Traffic Assist (RCTA)		\checkmark	\checkmark
Traction control system (TCS)	\checkmark	\checkmark	\checkmark
Tyre pressure monitoring system (TPMS)	\checkmark	\checkmark	\checkmark
Forward Collision Warning (FCW)	\checkmark	\checkmark	\checkmark
Lane Keeping Assist (LKA)	\checkmark	\checkmark	\checkmark
Smart high beam (SBA)	\checkmark	\checkmark	\checkmark
Trailer sway control (TSC)	\checkmark	\checkmark	\checkmark
Airbag on/off switch (front passenger)	\checkmark	\checkmark	\checkmark

Safety and security (continued)	К30	K40	K40 AWD
Dual airbags for driver & front passenger	~	~	~
Driver's & passenger's side airbags	\checkmark	\checkmark	\checkmark
Curtain airbags for front & rear seat passengers	\checkmark	\checkmark	\checkmark
Driver's knee airbag		\checkmark	\checkmark
Door impact beams for added protection from side collisions	\checkmark	\checkmark	\checkmark
Anti-theft alarm with immobiliser	\checkmark	\checkmark	\checkmark
Blind spot detection (BSD)	\checkmark	\checkmark	\checkmark
Blind spot assist (BSA)		\checkmark	\checkmark
Safety exit warning (SEW)		\checkmark	\checkmark
Childproof safety locks	\checkmark	\checkmark	\checkmark
Front seatbelt pre-tensioners	\checkmark	\checkmark	\checkmark
2nd-row seatbelt with pre-tensioners & 3-point centre seatbelt	\checkmark	\checkmark	\checkmark
ISOFIX child seat anchorage to rear outer seats	\checkmark	\checkmark	\checkmark
Front and rear seatbelt reminder	\checkmark	\checkmark	\checkmark
Automatic speed sensing door locks	\checkmark	\checkmark	\checkmark
Speed limit warning	\checkmark	\checkmark	\checkmark
Steering column lock	\checkmark	\checkmark	\checkmark
Visual VIN plate	\checkmark	\checkmark	\checkmark
Wheels & tyres			
18" alloy wheels (diamond cut)	~		
20″ alloy wheels (diamond cut)		\checkmark	\checkmark
Tyre repair kit	\checkmark	\checkmark	
Mini spare			\checkmark

TECHNICAL DATA

Engine and Drivetrain	K30	K40	K40 AWD	
Drivetrain	Front wheel drive	Front wheel drive	Automatic All Wheel Drive	
Engine capacity (cc)		1497		
Fuel		Petrol		
Engine configuration		4 cylinders in-line		
Bore x stroke (mm)		76 x 82.5		
Compression ratio		9.5:1		
Transmission Detail		Aisin 6 speed automatic	:	
Exhaust system		Catalyst		
Performance				
Maximum power (kW/rpm)		120/5000-5500		
Maximum power (PS/rpm)		163/5000-5500		
Maximum torque (Nm/rpm)		260/1500-4000		
Maximum torque (kg.m/rpm)		28.6/1500-4000		
Top speed (mph)		118		
0-62 mph acceleration (secs)		10.8		
Fuel consumption				
Fuel consumption: low mpg	26.8	26.8	26.1	
Fuel consumption: medium mpg	35.6	35.6	33.7	
Fuel consumption: high mpg	39.4	39.4	36.5	
Fuel consumption: extra high mpg	30.6	30.6	28.3	
Fuel consumption: combined mpg	33.2	33.2	31.1	
Emissions				
Emission standard	Euro VI	Euro VI	Euro VI	
CO2 emissions (g/km)	194	194	207	

Wheelbase (nm)2680Midth including mirrors (mm)1890Frack: front/rear (mm)1610/16304eight including roof rails (mm)1720Approach angle (deg)18.2Departure angle (deg)21.7Weight and capacitiesStross vehicle weight (kg)208020802170Kerb weight (kg)208020802170Kerb weight (kg)152815281618.uggage space (litres) rear seat fully up703703703Max unbraked trailer load (kg)500500500Max braked trailer load (kg)150015001500Invals and kg)858585Sure koach (kg)757575Vat Roof Load (kg)7555Sure koach (kg)505050Sure koach (kg)505050Sure koach (kg)757575Sure koach (kg)757575Sure koach (kg)555Sure koach (kg)10.810.810.8Sure koach (kg)10.810.810.8Sure koach (kg)10.810.810.8Sure koach (kg)1210.00010.000Service Interval Mileage100,000 miles12Stendard manufacturers warranty - Weileage100,000 miles12Stendard manufacturers warranty - Years5510.0000	Vehicle dimensions	К30	K40	K40 AWD	
Width including mirrors (mm)1890Track: front/rear (mm)1610/1630Height including roof rails (mm)1720Approach angle (deg)18.2Departure angle (deg)21.7Weight and capacities20802080Gross vehicle weight (kg)20802080Luggage space (litres) rear seat fully up703703Vagage space (litres) rear seat fully up703703Max ubraked trailer load (kg)500500Max braked trailer load (kg)500500Yawa kork (kgs)15001500Yawa kork (kgs)500500Yawa kork (kgs)500500Yawa kork (kgs)500500Yawa kork (kgs)500500Yawa kork (kgs)500500Yawa kork (kgs)5050Yawa kork (kgs)5050Yawa kork (kgs)5050Yawa kork (kgs)5050Yawa kork (kgs)5050Yawa kork (kgs)5050Yawa kork (kgs)505Yawa kork (kgs)55Yawa kork (kgs)125 <tr< td=""><td>Length (mm)</td><td></td><td>4705</td><td></td></tr<>	Length (mm)		4705		
Track: front/rear (mm)1610/1630teight including roof rails (mm)1720Approach angle (deg)18.2Departure angle (deg)21.7Weight and capacities208020802170Kerb weight (kg)208020802170Kerb weight (kg)152815281618Luggage space (litres) rear seat fully up703703703Juggage space (litres) rear seat fully down166216621662Max unbraked trailer load (kg)500500500Towbar max load (kg)858585Fuel tank capacity (litres)505050Yoak Roof Load (kgs)757575No. of Seats555Turning Circle - Kerb to Kerb (metres)10.810.810.8Manufacturers Paintwork Guarantee - Years610,000Service Interval Frequency - Months1255Service Interval Mileage100,000 miles55Standard manufacturers warranty - Years5 years5	Wheelbase (mm)		2680		
Height including roof raits (mm) 1720 Approach angle (deg) 18.2 Departure angle (deg) 21.7 Weight and capacities 500 2080 2170 Weight and capacities 1528 1528 1618 Juggage space (litres) rear seat fully up 703 703 703 Juggage space (litres) rear seat fully down 1662 1662 1662 Max unbraked trailer load (kg) 500 500 500 Yawa braked trailer load (kg) 500 500 500 Towbar max load (kg) 50 50 50 Yawa Roof Load (kgs) 75 75 75 Yawa Corrosion Perforation Guarantee - Years 5 5 5 Stervice Interval Frequency - Months 12 5 5 Stervice Interval Mileage 100,000 500 5 Standard manufacturers warranty - Years 5 5 5	Width including mirrors (mm)		1890		
Approach angle (deg) 18.2 Departure angle (deg) 21.7 Weight and capacities 5 Sross vehicle weight (kg) 2080 2080 2170 Kerb weight (kg) 1528 1528 1618 .uggage space (litres) rear seat fully up 703 703 703 .uggage space (litres) rear seat fully down 1662 1662 1662 Max unbraked trailer load (kg) 500 500 500 Max braked trailer load* (kg) 1500 1500 1500 Nowbar max load (kg) 85 85 85 Fuel tank capacity (litres) 50 50 50 You So Seats 5 5 5 Furning Circle - Kerb to Kerb (metres) 10.8 10.8 10.8 Ceneral 12 12 12 Service Interval Mileage 100,000 10,000 12 Service Interval Mileage 100,000 10,000 10,000 10,000 10,000 10,000 10,000 10,000 10,000 10,000 <td>Track: front/rear (mm)</td> <td></td> <td>1610/1630</td> <td></td>	Track: front/rear (mm)		1610/1630		
Departure angle (deg) 21.7 Weight and capacities 2080 2080 2170 Scross vehicle weight (kg) 1528 1528 1618 .uggage space (litres) rear seat fully up 703 703 703 .uggage space (litres) rear seat fully down 1662 1662 1662 Max unbraked trailer load (kg) 500 500 500 Max braked trailer load (kg) 85 85 85 Fuel tank capacity (litres) 50 50 50 Now of Seats 5 5 5 Fuen tand fuence 10.8 10.8 10.8 Ceneral 12 12 12 Wan facturers Paintwork Guarantee - Years 6 12 Service Interval Frequency - Months 12 10,000 12 Service Interval Mileage 100,000 10,000 10,000 12 Standard manufacturers warranty - Mileage 100,000 12 12	Height including roof rails (mm)		1720		
Weight and capacities Gross vehicle weight (kg) 2080 2080 2170 Kerb weight (kg) 1528 1528 1618 Luggage space (litres) rear seat fully up 703 703 703 Luggage space (litres) rear seat fully down 1662 1662 1662 Max unbraked trailer load (kg) 500 500 500 Max braked trailer load (kg) 1500 1500 1500 Towbar max load (kg) 85 85 85 Fuel tank capacity (litres) 50 50 50 No. of Seats 5 5 5 Stant Corrosion Perforation Guarantee - Years 6 10.8 10.8 Man facturers Paintwork Guarantee - Years 3 12 12 Service Interval Frequency - Months 12 12 10.000 15 Service Interval Mileage 100,000 miles 10.000 miles 10.000 miles 10.000 miles	Approach angle (deg)		18.2		
Series vehicle weight (kg) 2080 2080 2080 2170 Kerb weight (kg) 1528 1528 1528 1618 .uggage space (litres) rear seat fully up 703 703 703 .uggage space (litres) rear seat fully down 1662 1662 1662 Max unbraked trailer load (kg) 500 500 500 Max unbraked trailer load* (kg) 1500 1500 1500 Towbar max load (kg) 85 85 85 Fuel tank capacity (litres) 50 50 50 No. of Seats 5 5 5 Furning Circle - Kerb to Kerb (metres) 10.8 10.8 10.8 Man facturers Paintwork Guarantee - Years 6 10.8 10.8 Service Interval Frequency - Months 12 10.000 10.000 Standard manufacturers warranty - Mileage 100,000 miles 100,000 miles	Departure angle (deg)		21.7		
Kerb weight (kg) 1528 1528 1618 Luggage space (litres) rear seat fully up 703 703 703 Luggage space (litres) rear seat fully down 1662 1662 1662 Max unbraked trailer load (kg) 500 500 500 Max braked trailer load (kg) 1500 1500 1500 Towbar max load (kg) 85 85 85 Fuel tank capacity (litres) 50 50 50 Max. Roof Load (kgs) 75 75 75 No. of Seats 5 5 5 Furning Circle - Kerb to Kerb (metres) 10.8 10.8 10.8 Man Corrosion Perforation Guarantee - Years 6 9 9 Service Interval Frequency - Months 12 10,000 10,000 Standard manufacturers warranty - Mileage 100,000 100,000 10,000	Weight and capacities				
Luggage space (litres) rear seat fully up703703703Luggage space (litres) rear seat fully down166216621662Max unbraked trailer load (kg)500500500Max braked trailer load* (kg)150015001500Towbar max load (kg)858585Fuel tank capacity (litres)505050Max. Roof Load (kgs)757575No. of Seats555Furning Circle - Kerb to Kerb (metres)10.810.810.8Manufacturers Paintwork Guarantee - Years61210,000Service Interval Frequency - Months1210,00010,000Standard manufacturers warranty - Mileage100,000 miles55Standard manufacturers warranty - Years5510,000	Gross vehicle weight (kg)	2080	2080	2170	
Luggage space (litres) rear seat fully down166216621662Max unbraked trailer load (kg)500500500Max braked trailer load* (kg)150015001500Towbar max load (kg)858585Fuel tank capacity (litres)505050Max. Roof Load (kgs)757575No. of Seats555Turning Circle - Kerb to Kerb (metres)10.810.810.8Am Corrosion Perforation Guarantee - Years6Manufacturers Paintwork Guarantee - Years312Service Interval Frequency - Months1210,000Standard manufacturers warranty - Mileage100,000 milesStandard manufacturers warranty - Years5 years	Kerb weight (kg)	1528	1528	1618	
Max unbraked trailer load (kg)500500Max braked trailer load* (kg)15001500Towbar max load (kg)8585Fuel tank capacity (litres)5050Max. Roof Load (kgs)7575No. of Seats55Turning Circle - Kerb to Kerb (metres)10.810.8Ann Corrosion Perforation Guarantee - YearsService Interval Frequency - Months12Service Interval Mileage100,000Standard manufacturers warranty - Mileage100,000Standard manufacturers warranty - Years5	Luggage space (litres) rear seat fully up	703	703	703	
Max braked trailer load* (kg) 1500 1500 1500 Towbar max load (kg) 85 85 85 Fuel tank capacity (litres) 50 50 50 Max. Roof Load (kgs) 75 75 75 No. of Seats 5 5 5 Furning Circle - Kerb to Kerb (metres) 10.8 10.8 10.8 General 6 10.8 10.8 10.8 Man Corrosion Perforation Guarantee - Years 6 10.8 10.8 Service Interval Frequency - Months 12 12 10.000 Service Interval Mileage 100,000 miles 100,000 miles 100,000 miles	Luggage space (litres) rear seat fully down	1662	1662	1662	
Fowbar max load (kg)858585Fuel tank capacity (litres)505050Max. Roof Load (kgs)757575No. of Seats555Turning Circle - Kerb to Kerb (metres)10.810.810.8GeneralMan Corrosion Perforation Guarantee - Years6Manufacturers Paintwork Guarantee - Years312Service Interval Frequency - Months1210,000Standard manufacturers warranty - Mileage100,000 miles5Standard manufacturers warranty - Years5 years100,000 miles	Max unbraked trailer load (kg)	500	500	500	
Fuel tank capacity (litres)5050Wax. Roof Load (kgs)757575No. of Seats555Turning Circle - Kerb to Kerb (metres)10.810.810.8GeneralMan Corrosion Perforation Guarantee - Years6Manufacturers Paintwork Guarantee - Years63Service Interval Frequency - Months1210.000Standard manufacturers warranty - Mileage100,000 miles5Standard manufacturers warranty - Years5 years10	Max braked trailer load* (kg)	1500	1500	1500	
Max. Roof Load (kgs)757575No. of Seats555Turning Circle - Kerb to Kerb (metres)10.810.810.8GeneralMan Corrosion Perforation Guarantee - Years6Manufacturers Paintwork Guarantee - Years312Service Interval Frequency - Months1212Service Interval Mileage100,00012Standard manufacturers warranty - Mileage100,000100,000Standard manufacturers warranty - Years5years	Towbar max load (kg)	85	85	85	
No. of Seats55Turning Circle - Kerb to Kerb (metres)10.810.810.8GeneralMan Corrosion Perforation Guarantee - Years6Manufacturers Paintwork Guarantee - Years3Service Interval Frequency - Months12Service Interval Mileage10,000Standard manufacturers warranty - Mileage100,000 milesStandard manufacturers warranty - Years5 years	Fuel tank capacity (litres)	50	50	50	
Turning Circle - Kerb to Kerb (metres)10.810.810.8General10.810.810.8Man Corrosion Perforation Guarantee - Years610Manufacturers Paintwork Guarantee - Years310.8Service Interval Frequency - Months1212Service Interval Mileage10,00010Standard manufacturers warranty - Mileage100,000 milesStandard manufacturers warranty - Years5 years	Max. Roof Load (kgs)	75	75	75	
General Man Corrosion Perforation Guarantee - Years 6 Manufacturers Paintwork Guarantee - Years 3 Service Interval Frequency - Months 12 Service Interval Mileage 10,000 Standard manufacturers warranty - Mileage 100,000 miles Standard manufacturers warranty - Years 5 years	No. of Seats	5	5	5	
Wan Corrosion Perforation Guarantee - Years6Manufacturers Paintwork Guarantee - Years3Service Interval Frequency - Months12Service Interval Mileage10,000Standard manufacturers warranty - Mileage100,000 milesStandard manufacturers warranty - Years5 years	Turning Circle - Kerb to Kerb (metres)	10.8	10.8	10.8	
Manufacturers Paintwork Guarantee - Years3Service Interval Frequency - Months12Service Interval Mileage10,000Standard manufacturers warranty - Mileage100,000 milesStandard manufacturers warranty - Years5 years	General				
Service Interval Frequency - Months12Service Interval Mileage10,000Standard manufacturers warranty - Mileage100,000 milesStandard manufacturers warranty - Years5 years	Man Corrosion Perforation Guarantee - Years		6		
Service Interval Mileage10,000Standard manufacturers warranty - Mileage100,000 milesStandard manufacturers warranty - Years5 years	Manufacturers Paintwork Guarantee - Years		3		
Standard manufacturers warranty - Mileage100,000 milesStandard manufacturers warranty - Years5 years	Service Interval Frequency - Months		12		
Standard manufacturers warranty - Years 5 years	Service Interval Mileage		10,000		
	Standard manufacturers warranty - Mileage		100,000 miles		
nsurance group tbc tbc tbc	Standard manufacturers warranty - Years		5 years		
	Insurance group	tbc	tbc	tbc	



3-YEAR SERVICE PLANS

A KGM service plan will help maintain the warranty, prolong vehicle life, sustain vehicle performance and aid trouble-free motoring - giving peace of mind at a manageable monthly cost.

A KGM service plan covers new vehicles from registration**

and covers the following;



The vehicle's first 3-services

The vehicle's first M.O.T

2-years extended RAC roadside recovery




* Service plan payments for a term of 34-months.

** Service plans are also available on used vehicles however pricing will vary, please contact your local dealer for a quote.

AFTERCARE





AFTERCARE

CUSTOMER SERVICES

We care passionately about delivering outstanding customer service. Attention to detail is important, so any question you ask, we'll do our very best to answer it.

0333 444 1954

customerservices@kgm-motors.co.uk

KGM ASSISTANCE

All KGM new vehicles come with 12-months Roadside Assistance, providing you with the best level of customer care both in the UK and on Mainland Europe.

AFTERCARE





AFTERCARE

5-YEAR WARRANTY

It's reassuring to know that the Torres range comes with a 5-year / 100,000-mile warranty. It's a Korean thing. When we promise something, we stick to it. If something goes wrong and it's definitely our fault, we fix it. Our customers like it, and they tell other people about it. So everybody's happy.





kgm-motors.co.uk

0333 444 1954

The information in this brochure is not binding and is subject to alteration. KGM reserves the right to change specifications at any time without notice. The colour and finishes reproduced in this brochure are subject to the limitations of the printing process and may vary from the actual colour and paint finish. This brochure does not constitute an offer of sale of any particular vehicle or specification. Please confirm exact specifications, prices and colour availability with your KGM dealer or check the KGM website. Warranty covers 5-years / 100,000-miles for Internal Combustion Engines Vehicles, or 7-years / 90,000-miles for Battery Electric Vehicles.